

### Family Court of the First Circuit — THE JUDICIARY • STATE OF HAWAI'I

KAPOLEI COURT COMPLEX, 4675 KAPOLEI PARKWAY, KAPOLEI, HAWAI'I 96707-4372

SABRINA S. MCKENNA SENIOR JUDGE

EDWIN C. NACINO
CIRCUIT COURT JUDGE

EDWARD H. KUBO CIRCUIT COURT JUDGE District Family Judges
MICHAEL F. BRODERICK
JENNIFER L. CHING
CHRISTINE E. KURIYAMA
LINDA K. C. LUKE
PAUL T. MURAKAMI
BODE A. UALE

August 1, 2010

#### **MEMORANDUM**

TO: ALL PERSONS UTILIZING THE CHILD SUPPORT GUIDELINES

FROM: THE SENIOR FAMILY COURT JUDGES

/s/ SABRINA S. McKENNA SABRINA S. McKENNA Senior Judge, First Circuit /s/ SHACKLEY F. RAFFETTO
SHACKLEY F. RAFFETTO
Senior Judge, Second Circuit

/s/ GREG K. NAKAMURA
GREG K. NAKAMURA
Senior Judge, Third Circuit

/s/ RANDAL G.B. VALENCIANO RANDAL G.B. VALENCIANO Senior Judge, Fifth Circuit

RE: 2010 CHILD SUPPORT GUIDELINES (Effective August 29, 2010)

Section 576D-7(a) of the Hawai'i Revised Statutes (2006) provides that "[T]he Family Court, in consultation with the [Child Support Enforcement] agency, shall promulgate guidelines to establish the amount of child support when an order for support is sought or being modified under this chapter."

Attached are the 2010 Hawai'i Child Support Guidelines ("Guidelines") with five (5) appendices:

Appendix A Child Support Guidelines Worksheet
Appendix B Extensive Time-Sharing Worksheet
Appendix C Exceptional Circumstances Form

Appendix D Table of Incomes

Appendix E Checklist of Essential Information.

In consultation with Mr. Garry Kemp, Administrator of the Hawai'i Child Support Enforcement Agency, the Family Courts of Hawai'i have adopted the attached Guidelines. These Guidelines will be effective August 29, 2010, and will supersede all prior guidelines and amendments. These 2010 Guidelines will apply, statewide, to all divorce, paternity, and other proceedings involving child support orders entered on or after August 29, 2010, in both the Family Courts and the Office of Child Support Hearings ("OCSH"). Prior to August 29, 2010, parties may stipulate to the application of these 2010 Guidelines.

These Guidelines continue to refine the goals of all previous Guidelines by focusing on the needs of children while fairly apportioning costs between the parents and ensuring that children share in the good fortune of parents whose incomes allow them to have more than a minimum standard of living. These Guidelines also attempt to better explain and to further simplify the calculation of child support obligations.

This is a list of the major changes:

These Guidelines contain all new <u>worksheets</u>—Appendix A, "Child Support Guidelines Worksheet", Appendix B, "Extensive Time-Sharing Worksheet", and Appendix C, "Exceptional Circumstances Form". These are the first Guidelines to be promulgated with official uniform electronic worksheets, which will be available on the Judiciary website by the effective date.

The <u>Table of Incomes</u>, Appendix D, has been updated to reflect the 2009 Federal Poverty Guidelines ("FPG") amounts for Hawai'i (resulting in an increase of \$295 for each parent's basic self-support—this figure is the difference between the 2009 individual FPG of \$1038/month and the previous 1996 individual FPG of \$743/month).

A new form, Appendix E, "Checklist of Essential Information", is designed to assist Guidelines users.

The <u>minimum child support</u> is increased from \$50 to \$70 except that exceptional circumstances may apply (Guidelines, page 27 for definition of "minimum child support", page 14 for "exceptional circumstances", and Appendix C for the "Exceptional Circumstances Form").

"Joint custody" is an important statutory concept (HRS §571-46.1) designed to promote meaningful contact with both parents. However, a more quantitative method is needed to establish child support obligations. These Guidelines use "overnights" as the basic measure. Under the general heading of "extensive time-sharing", the Guidelines recognize the three major divisions of "equal time-share", "extensive time-share", and "split custody" (Guidelines, Appendix B, the "Extensive Time-Sharing Worksheet", pages 9 to 13 guiding the use of that Worksheet, and pages 24-25 for definitions of various types of "custody").

In response to new federal requirements, these new Guidelines (a) govern the determination of a "cash medical support" amount when there is no private health insurance, (b) set "10% of net income" as a reasonableness standard for private insurance costs, and (c) define acceptable

"accessibility" to medical care (Guidelines, pages 19 and 27 define these new concepts, and pages 5-6 explain the relevant part of the Guidelines Worksheet).

There is an updated guide to determine the net income of <u>self-employed individuals</u> (Guidelines, pages 20-24 for the formula, and pages 25 to 27 for definitions of "income").

We heartily thank the following members of the Hawai'i Child Support Guidelines Task Force who have been working on these Guidelines since the statutorily mandated review began in 2008:

Judge Aley K. Auna, Jr., Family District Court Judge, Third Circuit, Hawai'i

Stephen P. Duck, Esq., Supervising Attorney, Family Law Unit, Legal Aid Society of Hawai'i

Judge Kenneth E. Enright (retired), former Family District Court Judge, First Circuit, O'ahu

Geraldine N. Hasegawa, Esq., Deputy Attorney General, Supervisor, Hawai'i Family Support Unit, Family Law Division

Susan Y. Jong, Esq., Family Court, Court Research Analyst, First Circuit

Rhoda Ann N. Kealoha-Spencer, Esq., Family Court, Law Clerk, First Circuit

Garry L. Kemp, Administrator, Child Support Enforcement Agency

Ronald D.S. Lau, Esq., private practice

Michael T. McEnerney, MBA, JD, CPA/ABV/CFF, ASA, CVA, President of McEnerney, Shimabukuro, Okazaki, & Fujita CPAs, AAC

Rosemary McShane, Esq., Deputy Attorney General, Supervisor, O'ahu Family Support Unit, Family Law Division

Judge Paul T. Murakami, Family District Court Judge, First Circuit, O'ahu

Judge Calvin K. Murashige, Family District Court Judge, Fifth Circuit, Kaua'i

Elizabeth Paek, Esq., private practice, volunteer Law Clerk and staff for the Task Force for the Chambers of the Senior Family Court Judge of the First Circuit

John W. Schmidtke, Jr., Esq., private practice, Chair of the Executive Committee of the Task Force

Owen K. Tamamoto, Esq., Supervisor, Office of Child Support Hearings, Dept. of the Attorney General

Judge Keith E. Tanaka, Family District Court Judge, Second Circuit, Maui

Judge Frances Q. F. Wong (retired), Chair of the Task Force, former Deputy Chief Judge and Senior Family Court Judge, First Circuit, O'ahu

Keith M. Yamanaka, Esq., Staff Attorney and Supervisor, CSEA Administrative Processing Branch and Assistant Administrator in Charge of Policy, Dept. of the Attorney General.

Child support is a complex area that is made all the more complicated because of the infinitely variable fact patterns presented to the Family Courts and the OCSH. Each succeeding set of Guidelines has been an improvement and we hope this set similarly will be an improvement. Your feedback is welcomed; please send your comments to the chambers of the Senior Family Court Judge of the First Circuit on O'ahu. Thank you.

# **HAWAI'I**

# CHILD SUPPORT GUIDELINES

2010

### **TABLE OF CONTENTS**

I.	INTR	RODUCT	ION	.,,,,,,,,,,,,,,,,,,,,,,,,,,,,,,,,,,,,,,	, 3
Π.	CHIL	D SUPP	ORT GU	JIDELINES WORKSHEET	3
	A.			ULATIONS OF CHILD SUPPORT	
		1.		VTS' INCOMES	
		2.		SUPPORT NEED	
		3.		OARD OF LIVING ADJUSTMENT (SOLA)	
		4.	CHILD	SUPPORT CALCULATION	5
		5.	CHILD	SUPPORT OBLIGATIONS/CREDITS	6
		6.		ARY OF CHILD SUPPORT PAYMENTS	
		7.		FICATION	
	B.			VTS	
		1.		ISIVE TIME-SHARING WORKSHEET	
			a.	EQUAL TIME-SHARING CALCULATION	8
			b.	EXTENSIVE TIME-SHARING CALCULATION	9
				SPLIT CUSTODY CALCULATION	
			d.	SUMMARY OF CHILD SUPPORT PAYMENTS	13
		2.	EXCEF	TIONAL CIRCUMSTANCE FORM	13
			a.	EXAMPLES OF POSSIBLE EXCEPTIONAL	
				CIRCUMSTANCES:	
				i. Child Support Exceeds 70% of Net Income	14
				ii. Support of Additional Legal Children	15
				iii. Extraordinary Needs of Child(ren)/Other Parent	16
				iv. Other Payments for Child/Other Parent	
				v. <u>Support Exceeding Needs of Child(ren)</u>	
				vi. <u>Inability to Earn Income</u>	
				vii. <u>Joint Financial Obligations</u>	
				viii. Other Exceptional Circumstances	16
			b.	EXAMPLES OF WHERE NO EXCEPTIONAL	
				CIRCUMSTANCES EXIST:	16
				i. Agreement for Lesser Amount	
				ii. Remarriage and New Family	
				iii. <u>Visitation Expenses</u>	
				iv. <u>Heavy Debt</u>	17
				v. <u>Private Education Expenses</u> .	
			c.	SUMMARY OF CHILD SUPPORT PAYMENTS	
III.	OTH			PORT CONSIDERATIONS	
	Α.			ENDENT CHILDREN	
	В.			URITY	
	C.			CHILD SUPPORT	
	D.			ALTH INSURANCE AND CASH MEDICAL SUPPORT	
	E.			OUALS WITH INCOME OVER \$13,000 PER MONTH	
	F.			MPLOYED INDIVIDUALS	
		1.		EMPLOYED	20
		2.		ELF-EMPLOYED INDIVIDUALS WITH INCOME	2.1
			UVEK	\$13,000 PER MONTH	

I	V.	TERN	MS	24
		A.	ALLOCATION OF AWARD PER CHILD	24
		B.	ASSETS FOR PAYMENT OF SUPPORT	
		C.	BASE PRIMARY CHILD SUPPORT	
		D.	CHILD CARE EXPENSES	
		E.	CHILDREN	
			1. LEGAL CHILDREN	24
			2. NUMBER OF CHILDREN	24
		F.	CHILD SUPPORT NEED	25
		G.	CUSTODY	25
			1. EQUAL TIME-SHARING	25
			2. EXTENSIVE TIME-SHARING	
			3. PHYSICAL CUSTODY	25
			4. SOLE PHYSICAL CUSTODY	25
			5. SPLIT CUSTODY	
		H.	INCOME	25
			1. GROSS INCOME	25
			2. IMPUTED INCOME	26
			3. NET INCOME	27
			4. STANDARD OF LIVING ADJUSTMENT (SOLA) INCOME	27
			5. TABLE OF INCOMES	27
		I.	MAXIMUM CHILD SUPPORT	27
		J.	MEDICAL	27
			1. CASH MEDICAL	
			2. HEALTH INSURANCE	27
		K.	MINIMUM CHILD SUPPORT	27
		L.	MONTHLY AMOUNTS	27
		M.	OBLIGOR	28
		N.	PARENT	28
		O.	PAYOR	
		P.	PRIMARY CHILD SUPPORT NEEDS	28
		Q.	RECIPIENT	
		R.	STANDARD OF LIVING ADJUSTMENT (SOLA)	
		S.	TOTAL CHILD SUPPORT NEED	28

#### THE 2010 HAWAI'I CHILD SUPPORT GUIDELINES

#### I. INTRODUCTION

These Guidelines apply to child support cases in Hawai'i, and they explain how to prepare the Child Support Guidelines Worksheet ("Worksheet"). State law requires the Hawai'i Family Courts ("Court"), the Child Support Enforcement Agency ("CSEA") and the Office of Child Support Hearings ("OCSH") to follow these Guidelines when calculating monthly child support.

Child support may be established, modified, terminated or enforced through the Court or CSEA.<sup>2</sup> CSEA is not affiliated with the Court and uses an administrative process where hearings officers of the OCSH issue decisions relating to child support.<sup>3</sup> The Court and OCSH have concurrent jurisdiction in matters concerning child support.<sup>4</sup> These Guidelines apply to all Hawai'i cases over which the Court and OCSH have jurisdiction.

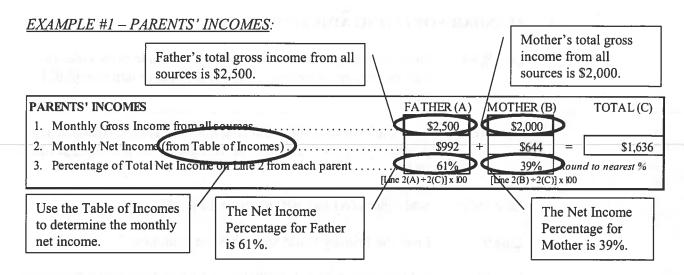
- II. CHILD SUPPORT GUIDELINES WORKSHEET. The calculation of child support using the Worksheet is described below. A fully automated Worksheet is available at the Judiciary's website (<a href="http://www.courts.state.hi.us">http://www.courts.state.hi.us</a>). Slide the scroll bar on the bottom of the automated Worksheet to the far right to view tips on how to use the Worksheet in Microsoft Excel.
  - A. BASIC CALCULATIONS OF CHILD SUPPORT. Follow the steps described below to complete the Worksheet.

#### 1. PARENTS' INCOMES

Line 1(A):	Enter the Monthly Gross Income for Father (see §IV.H.1.).
Line 1(B):	Enter the Monthly Gross Income for Mother (see §IV.H.1.).
Line 2(A):	Enter the Monthly Net Income for Father from the Table of Incomes (for parents with gross incomes over \$13,000 per month (see §\$III.E. and III.F.).
Line 2(B):	Enter the Monthly Net Income for Mother from the Table of Incomes (for parents with incomes over \$13,000 per month (see §\$III.E. and III.F.).
Line 2(C)	Add Lines 2(A) and 2(B) to compute Line 2(C)total monthly Net Income available to both parents per month.
Line 3(A):	Divide Father's Monthly Net Income from Line 2(A) by the total monthly Net Income on Line 2(C) and multiply by 100 to get the percentage. Round to the nearest whole percent.
Line 3(B):	Divide Mother's Monthly Net Income from Line 2(B) by the total

percentage. Round to the nearest whole percent.

monthly Net Income on Line 2(C) and multiply by 100 to get the



#### 2. CHILD SUPPORT NEED

Line 4: Enter the number of child(ren) for which child support is being

calculated and multiply by \$360 (child's need based on federal

poverty level guidelines for Hawai'i) (see §IV.E.2.).

Line 5: Enter the reasonable child care expenses actually paid by a parent and

needed to allow the custodial parent(s) to work or attend vocational

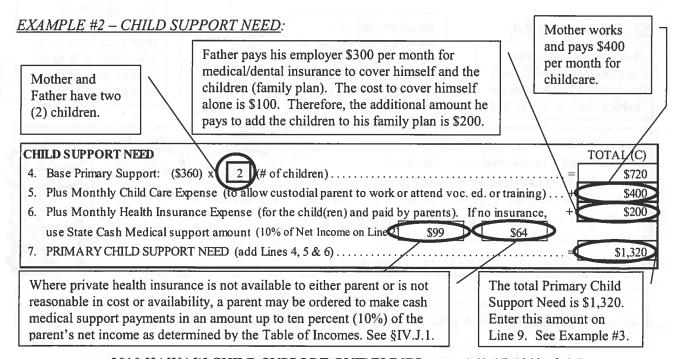
education or training (see §IV.D.).

Line 6: Enter the cost for the child(ren)'s health insurance premiums actually

paid or enter cash medical (see §\$III.D. & IV.J.).

Line 7: Add Lines 4, 5, and 6 to calculate the primary child support need of

the child(ren) per month (see §IV.P.).



#### 3. STANDARD OF LIVING ADJUSTMENT (SOLA)

Line 8(A): Enter the Father's SOLA Income from the Table of Incomes (for

parents with gross incomes over \$13,000 per month (see \$\$III.E. &

Ш.F.).

Line 8(B): Enter the Mother's SOLA Income from the Table of Incomes (for

parents with gross incomes over \$13,000 per month (see §\$III.E. &

Ш.F.).

Line 8(C): Add Lines 8(A) and 8(B) to obtain Line 8(C).

Line 9: Enter the Primary Child Support Need from Line 7.

Line 10: Subtract Line 9 from Line 8(C) to calculate the Parents' Remaining

SOLA Income. If Line 9 is greater than Line 8(C), enter zero. This is

the amount of the available SOLA income over the child(ren)'s

primary child support need.

Line 11: Multiply the number of child(ren) by 10%, up to a 30% maximum.

For example, 1 child = 10%; 2 children = 20%; 3 children = 30%; 4

children = 30% (see §IV.E.2.).

Line 12: Multiply the Parents' Remaining SOLA Income from Line 10 by the

percentage on Line 11 to obtain the SOLA Amount for the child(ren)

(see §IV.R.).

#### 4. CHILD SUPPORT CALCULATION

Line 13: Add Line 7 and Line 12. Enter the Primary Child Support Need Based on Mother's EXAMPLE #3 – SOLA: Parents total from Line 7 (\$1,320) gross monthly income of SOLA Based on Father's gross and deduct it from the \$2,000, her SOLA income is monthly income of \$2,500, total Parent's SOLA income from the Table \$2,324. his SOLA income from the income from Line 8. of Incomes is \$912. Table of Incomes is \$1,412. FATHER (A) MOTHER (B) TOTAL(C) STANDARD OF LIVING ADJUSTMENT \$1,412 \$912 \$2,324 8. Parent's SOLA income (from Table of Incomes)...... \$1,320 9. Less PRIMARY CHILD SUPPORT NEED (copy from Line 7) . . . \$1,004 10. Parents' Remaining SOLA income (Line 8(c) - Line 9; but if result is negative enter 0)...... 20% 11. SOLA Percentage (10% per child, up to 30% maximum)..... \$201 12. SOLA Amount (Line 10 x Line 11)..... 13. CHILD SUPPORT CALCULATION (Line 7 ± Line 12)... \$1,521

There are two (2) children so the SOLA Percentage is 20%, and the additional SOLA amount to be shared with the children is \$201 (Line 10 x Line 11).

Add the SOLA amount from Line 12 (\$201) to the Primary Child Support Need from Line 9 (\$1,320) = \$1,521 to calculate child support.

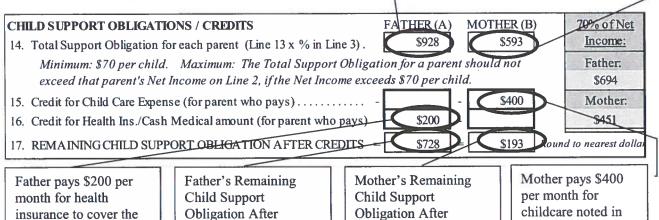
#### 5. CHILD SUPPORT OBLIGATIONS/CREDITS

- Line 14(A): Multiply Line 13 by Line 3(A) to obtain the Total Support Obligation for Father. Minimum or maximum Total Support Obligations may apply (see §§IV.I. & IV.K.).
- Line 14(B): Multiply Line 13 by Line 3(B) to obtain the Total Support Obligation for Mother. Minimum or maximum Total Support Obligations may apply (see §§IV.I. & IV.K.).
- Line 15(A): Enter the child care expenses actually paid by Father from Line 2 (see §IV.D.).
- Line 15(B): Enter the child care expenses actually paid by Mother from Line 2 (see §IV.D.).
- Line 16(A): Enter the cost for the child(ren)'s health insurance premiums actually paid by Father (see §§IV.J.2.). If Father is separately ordered to make a cash medical support payment in lieu of providing health insurance coverage, enter the amount ordered on this line (see §III.D. & IV.J.1.).
- Line 16(B): Enter the cost for the child(ren)'s health insurance premiums actually paid by Mother (see §§IV.J.2.). If Mother is separately ordered to make a cash medical support payment in lieu of providing health insurance coverage, enter the amount ordered on this line (see §III.D. & IV.J.1.).
- Line 17(A): For Father, subtract Line 15(A) and Line 16(A) from Line 14(A) to calculate the Remaining Child Support Obligation After Credits. This line indicates the remaining child support obligation of Father rounded to the nearest dollar. If Father is the non-custodial parent, he must pay to Mother the amount set forth on Line 17(A), unless there are exceptional circumstances.
- Line 17(B): For Mother, subtract Line 15(B) and 16(B) from Line 14(B) to calculate the Remaining Child Support Obligation After Credits. This line indicates the remaining child support obligation of each parent rounded to the nearest dollar. If Mother is the non-custodial parent, she must pay to Father the amount set forth on Line 17(B), unless there are exceptional circumstances.

#### EXAMPLE #4 - CHILD SUPPORT OBLIGATIONS/CREDITS:

The Child Support Calculation from Line 13 is \$1,521. Father's percentage share from Line 3(A) is 61%. ( $$1,521 \times 61\% = $928$ ).

The Child Support Calculation from Line 13 is \$1,521. Mother's percentage share from Line 3(B) is 39%. ( $$1,521 \times 39\% = $593$ ).

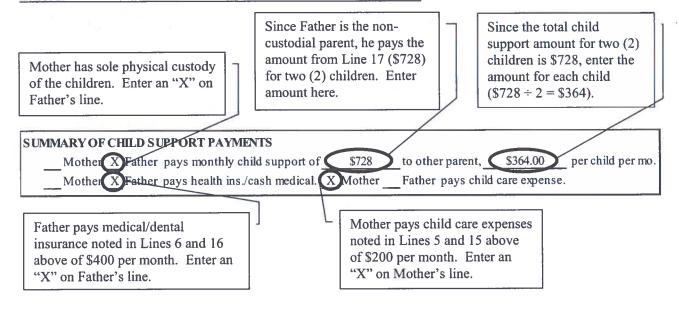


Father pays \$200 per month for health insurance to cover the children noted in Line 6 above, and receives a credit for this payment that is subtracted from his Total Support Obligation.

Father's Remaining Child Support Obligation After Credits is \$728. This is the presumptive monthly child support amount that Father pays if Mother has sole physical custody. Mother's Remaining Child Support Obligation After Credits is \$193. This is the presumptive monthly child support amount that Mother pays if Father has sole physical custody. Mother pays \$400 per month for childcare noted in Line 5 above, and receives a credit for this payment that is subtracted from her Total Support Obligation.

6. **SUMMARY OF CHILD SUPPORT PAYMENTS**. Check the boxes to show which parent will pay child support to the other. Enter the amount of child support per child per month and the amount of total child support to be paid per month. Check the boxes to show which parent is responsible for the payment of child care and health insurance costs.

#### EXAMPLE #5 – SUMMARY OF CHILD SUPPORT PAYMENTS:



### II. CHILD SUPPORT GUIDELINES WORKSHEET A. BASIC CALCULATIONS OF CHILD SUPPORT

7. **CERTIFICATION**. Sign and date the certification at the bottom of the page.

#### **EXAMPLE #6 - CERTIFICATION:**

Extensive Time-sharing Worksheet attached Exceptional Circumstances Form attached.	For Court Use Only
CERTIFICATION: I hereby declare, under penalty of perjury, that I have examined	
this worksheet, and any attached worksheets, and to the best of my knowledge and belief the information provided is true, correct and complete.	
Father	
Mother	

**B.** ATTACHMENTS. If extensive time-sharing or Exceptional Circumstances apply in your case, check the appropriate line using an "X."

#### EXAMPLE #7 - ATTACHMENTS:

	Enter an "X" if the Extensive Time- Sharing Worksheet is attached.	à	Enter an "X" if Circumstance F	-	]
Exceptional Control Co	e-sharing Worksheet attached. rcumstances Form attached  I hereby declare, under penalty of perjury, th any attached worksheets, and to the best of n provided is true, correct and complete.			For Court Use Only	
Father	10.2 march (Carris of Archana)	-:10	Date Date		

- 1. **EXTENSIVE TIME-SHARING WORKSHEET**. If the parents share approximately equal time, the non-custodial parent has extensive visitation, or there are two (2) or more children and each parent will have sole physical custody of one (1) or more of the children, then enter an "X" on the Worksheet and complete the Extensive Time-Sharing Worksheet (see §§IV.G.1, 2 & 5). A fully automated Worksheet is available at the Judiciary's website (<a href="http://www.courts.state.hi.us">http://www.courts.state.hi.us</a>).
  - a. EQUAL TIME-SHARING CALCULATION (LINES 18 THROUGH 21): Where parents have equal time-sharing on an approximately equal basis, each will be considered to have the child(ren) for six (6) months during the year (see §IV.G.1.). In such cases, prepare the Worksheet to determine the child support to be paid by each parent (Line 17 of the Worksheet). To avoid unnecessary transfer of funds, the "payout" of each parent for the year is determined by multiplying the monthly support obligation of each parent by six (6) months. If one parent's total child support obligation is greater than that owed by the other, the excess amount is divided by 12 and paid monthly over the course of the year to the other parent.

Line 18(A): Enter the support for Father from Line 17(A) of the

Worksheet. If the support is less than \$70 per child, then enter

\$70 multiplied by the total number of children.

Line 18(B): Enter the support for Mother from Line 17(B) of the

Worksheet. If the support is less than \$70 per child, then enter

\$70 multiplied by the total number of children.

Line 19(A): Multiply Line 18(A) by 6 months for Father's Yearly Support

Obligation under Equal Time-Sharing.

Line 19(B): Multiply Line 18(B) by 6 months for Mother's Yearly Support

Obligation under Equal Time-Sharing.

Line 20: Calculate the difference between Lines 19(A) and 19(B).

Subtract the smaller amount from the larger amount.

Line 21 Divide Line 20(C) by 12 months to obtain the monthly child

support to be paid by the parent with the larger child support obligation. Enter the monthly child support amount rounded

to the nearest dollar.

### EXAMPLE #8 – EQUAL TIME-SHARING CALCULATION:

Father's remaining child support obligation after credits from Line 17 is \$728. Multiply it by 6 months (\$728 x 6). Mother's is \$1,158 (\$193 x 6).

Father's yearly support obligation under equal time-sharing is higher than Mother. Subtract Mother's obligation of \$1,158 [Line 19(B)] from Father's of \$4,368 [Line 19(A)] and enter the difference on Line 20 (\$4,368 - \$1,158 = \$3,210).

EQUAL TIME-S HARING CALCULATION						
LINE		FATHER (A)	MOTHER (B)	(C)		
18	CSGW LINE 17 MONTHLY SUPPORT AMOUNT for each parent	\$728	\$193			
19	YEARLY SUPPORT OBLIGATION UNDER EQUAL TIME-SHARING [Line 18(A) x 6 months] and [Line 18(B) x 6 months]	\$4,368	\$1,158			
20	Difference between lines 19(A) and 19(B) [larger amount - lesser amount]			\$3,210		
21	EQUAL TIME-SHARING CHILD SUPPORT [Line 20(C) ÷ 12] Enter result in column for parent with larger support obligation on Lines 18 & 19.	\$270				

Divide Line 20 by 12 months ( $\$3,210 \div 12 = \$270$ ). Father's yearly support obligation under equal timesharing on Line 19(A) is higher than Mother's on Line 19(B). Therefore, Father pays Mother \$270 per month.

b. **EXTENSIVE TIME-SHARING CALCULATION (LINES 22 THROUGH 29):** For visitation more than 143 overnights per year, but less than approximately 183, complete Lines 22 through 29 (see §IV.G.2.).

Line 22: Enter the number of overnights for <u>only</u> the parent with fewer overnights.

Line 23:

Enter the support obligation as listed on Line 23 of this form

for the parent with fewer overnights.

Line 24:

Enter the child support obligation calculated for equal time-

sharing from Line 21(A) or 21(B).

Line 25:

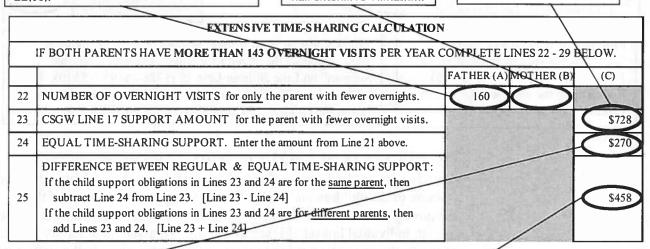
If the parent with fewer overnights is also the paying parent in the equal time-sharing calculation, <u>subtract</u> the equal timesharing child support (Line 24) from the monthly basic support (Line 23). This will determine the difference between the monthly basic support obligation and the monthly equal time-sharing support obligation.

In some situations, where the parent with more overnights has the higher income and therefore a higher child support obligation under an equal time-sharing child support calculation (Line 21 of this worksheet) than the other parent, the parent with more overnights may be required to pay child support. If the parent paying basic child support in Line 23 is different from the parent paying child support under an equal time-sharing arrangement in Line 24, add Lines 23 and 24.

#### EXAMPLE #9 - EXTENSIVE TIME-SHARING CALCULATION:

Father has 160 overnights with the children per year (which is over 143 but less than 183). Therefore, enter the number of overnight visits of 160 on Line 22(A).

Mother has sole physical custody of the children. Leave Line 22(B) blank. Father has extensive visitation. Father has extensive visitation. Enter Father's support obligation of \$728 from Line 17(A) above on Line 23.



Under equal time-sharing Father would pay \$270 from Line 21(A) above. Enter this amount on Line 24.

Lines 23 and 24 are both Father's obligations. Since they are for the same parent, subtract Lines 24 from Line 23 (\$728 - \$270 = \$458).

Line 26:

Divide Line 25 by 40 overnight days (the difference in the number of days between 143 overnights of extensive visitation and 183 overnights of equal time-sharing) to calculate the Adjustment Rate.

Line 27:

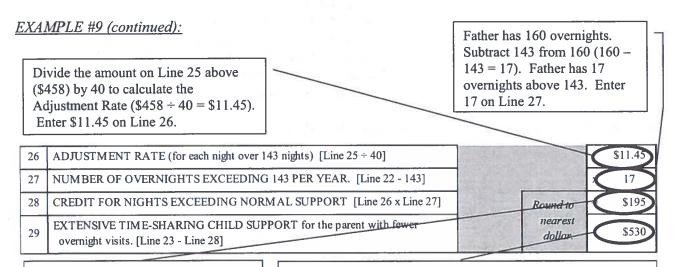
Enter the number of overnights over 143 (e.g. for 163 overnights of visitation per year, enter "20" on Line 27).

Line 28:

Multiply Adjustment Rate (Line 26) by the number of overnights over 143 (Line 27) to obtain the credit for the extensive visitation.

Line 29:

Subtract Line 28 from Line 23 to adjust normal support for the additional overnights. The total on Line 29 is the monthly support to be paid under extensive visitation, rounded to the nearest dollar.



Multiply the Adjustment Rate of \$11.45 by Father's overnights above 143 of 17 (\$11.45 x 17 = \$194.65). Round up to the nearest dollar (\$195). Enter this amount on Line 28.

Father's regular child support amount on Line 18 above is \$728. Subtract the "Credit for Nights Exceeding Normal Support" on Line 28 from Line 18 (\$728 - \$195 = \$530). Enter \$530 on Line 29. Father pays Mother \$530 per month because he has the children 17 overnights more than 143 per year.

c. CALCULATION OF SPLIT CUSTODY: If the two parents "split" custody of their child(ren), with Mother having sole physical custody of one or more of the children and Father having sole physical custody of the remaining child(ren), use the Split Custody Calculation regarding the children in each individual household (see §IV.G.5.). To avoid unnecessary transfers of funds, the amounts payable by each parent to the other shall be offset with a net amount to be paid by the parent having the greater child support obligation.

Designate the number of children with Father and the number of children with Mother.

Line 30(A): Enter Father's support obligation as listed on Line 17(A)

above.

Line 30(B): Enter Mother's support obligation as listed on Line 17(B)

above.

Line 31: Enter the total number of children in this case as listed on Line

4 of the Worksheet.

Line 32(A): Divide Father's support obligation in Line 30(A) by the

number of children listed in Line 4.

Line 32(B): Divide Mother's support obligation in Line 30(B) by the

number of children listed in Line 4.

Line 33(A): Enter the number of children with Father.

Line 33(B): Enter the number of children with Mother.

Line 34(A): Multiply Father's support per child from Line 32(A) by the

number of children with Mother in Line 33(B).

Line 34(B): Multiply Mother's support per child from Line 32(B) by the

number of children with Father in Line 33(A).

Line 35: Subtract the smaller amount in Line 34 from the larger

amount. Enter the difference in the column of the parent with the larger amount on Line 34 to calculate the amount of child support that one parent needs to pay the other parent in a split

custody arrangement.

#### EXAMPLE #10 - SPLIT CUSTODY CALCULATION:

The parents have three (3) children. Father has sole physical custody of one (1) child, and Mother has sole physical custody of two (2) children. Enter the total number of children in this case on Line 31.

Enter Father's support amount from Line 17(A) above and Mother's support amount from Line 17(B) above.

SPLIT CUSTODY CALCULATION

Number of children with Father: 1 Number of children with Mother: 2 FATHER (A) MOTHER (B) (C)

30 CSGW LINE 17 MONTHLY SUPPORT AMOUNT for each parent \$792 \$244

31 TOTAL NUMBER OF CHILDREN IN THIS CASE [from CSGW Line 4] 3

The parents have three (3) children in this case.

### EXAMPLE #11 - SPLIT CUSTODY CALCULATION:

Under a split custody arrangement, Father's support amount for one (1) of the children is calculated by taking his support for all three (3) children from Line 30 (\$792) and dividing it by the total number of children ( $$792 \div 3 = $264$ ).

Under a split custody arrangement, Mother's support amount for two (2) of the children is calculated by taking her support for all three (3) children from Line 30 (\$244) and dividing it by the total number of children ( $\$244 \div 3 = \$81.33$ ).

	SPLIT CUSTODY CALCULATION			
	Number of children with Father: 1 Number of children with Mother: 2	FATHER (A)	OTHER (B)	(C)
30	CSGW LINE 17 MONTHLY SUPPORT AMOUNT for each parent	\$792	\$244	
31	TOTAL NUMBER OF CHILDREN IN THIS CASE [from CSGW Line 4]			3
32	EACH PARENT'S SUPPORT PER CHILD [Line 30 ÷ Line 31]	\$264.00	\$81.33	
33	NUMBER OF CHILDREN EACH PARENT IS OBLIGATED TO PAY SUPPORT FOR (the number of children with the other parent)	2		
34	SUPPORT OBLIGATION OF EACH PARENT [Line 32 x Line 33]	\$528	\$81	Round to
35	REMAINING SUPPORT OBLIGATION AFTER OFFSET Subtract the smaller amount in Line 34 from the larger amount; enter the result in the column of the parent with the larger amount on Line 34.	\$447		nearest dollar.

Since Father has custody of one (1) child, he is obligated to support his two (2) other children in Mother's custody. Enter "2" for Father on Line 33.

Since Mother has custody of two (2) children, she is obligated to support her one (1) other child in Father's custody. Enter "1" for Mother on Line 33.

Under a split custody arrangement, Father's support amount for two (2) children is calculated by taking his support for each child (\$264) multiplied by two (2) children (\$264 x 2 = \$528). Mother's support amount for one (1) child is multiplied by her support for each child (\$81.33) times one (1) child (\$81.33 x 1 = \$81).

Mother's obligation of \$81 from Line 34(B) is smaller than Father's of \$528 from Line 34(A). Subtract Mother's obligation from Father's (\$528 - \$81 = \$447). Father pays Mother \$447 per month under a split custody arrangement.

- d. **SUMMARY OF CHILD SUPPORT PAYMENTS:** Check the boxes to show which parent will pay child support to the other. Enter the amount of child support per child per month and the amount of total child support to be paid per month. Check the boxes to show which parent is responsible for the payment of child care and health insurance costs. See Example #5 above.
- 2. **EXCEPTIONAL CIRCUMSTANCE FORM.** The Court or OCSH must order the amount of child support as calculated by the Worksheet unless there are exceptional circumstances which warrant a deviation. The parent requesting a deviation has the burden of proving that exceptional circumstances exist and that the circumstances warrant a departure from the child support as calculated by the Worksheet. The parent requesting the deviation should complete the Exceptional Circumstance Form and attach it to the Worksheet. If the other parent does not agree that exceptional circumstances exist, that parent may oppose the request for deviation from the child support guidelines calculation.

The Court or OCSH shall determine whether exceptional circumstances exist on a case-by-case basis. When the Court or OCSH concludes that there are exceptional circumstances, it shall make oral findings of fact on the record or prepare written findings of fact regarding the exceptional circumstances. The findings of fact shall include the amount of support that would have been required as calculated using the Worksheet.

- a. **EXAMPLES OF POSSIBLE EXCEPTIONAL CIRCUMSTANCES** include (without limitation) the following:
  - i. Child Support Exceeds 70% of Net Income When child support is greater than 70% of the obligor's Net Income, the Court or OCSH may limit it to 70% of the obligor's net income.

Where child support exceeds 70% of net income, it may not always be appropriate to deviate. For example, when both parents' incomes are similar, it may be inequitable for the non-custodial parent to reduce his/her obligation to the child(ren) while the custodial parent does not receive any reduction in his/her obligation to the child(ren). Additionally, the custodial parent's obligation is essentially increased by the 30% that the obligor is not required to pay.

#### EXAMPLE #12 - CHILD SUPPORT EXCEEDS 70% OF NET INCOME:

CHILD SUPPORT OBLIGATIONS / CREDITS	FAT	HER (A)	MOTHER (B)	70% of Net
14. Total Support Obligation for each parent (Line 13 x %	in Line 3).	\$928	\$593	Income:
Minimum: \$70 per child. Maximum: The Total Sup	port Obligation A	or a parent	should not	Father:
exceed that parent's Net Income on Line 2, if the Net				\$694
15. Credit for Child Care Expense (for parent who pays)	/-	-	\$400	Mother:
16. Credit for Health Ins./Cash Medical amount (for parent	who pays) -	\$200 -		\$451
17. REMAINING CHILD SUPPORT OBLIGATION AFTER		\$728 =	\$193	Round to nearest dolla
77. REMAINING CHILD SUFFORT OBLIGATION AFTER	CKEDITS -	\$/26 -	3193 I	Couna to neurest aona
Father's monthly child support obligation is	70% c	of Father's	net monthly inc	ome is \$694.
\$928. 70% of Father's monthly net income is	Marie III III III III III III III III III I			
\$694.	Father's child su	pport obli	gation is \$928 fr	rom Line 14.
VALUE #12 / /: D				a company of the same of
XAMPLE #12 (continued): Enter number	Father's remaining	-		
Father does not pay for child care.	70% of net incomexpenses paid (\$2	, ,		
rather does not pay for chird care.	expenses para (4)	200715 # 17	1(\$001,\$200,\$	, , , , , , , , , , , , , , , , , , ,
X EXCEPTION REQUESTED BECAUSE CALCULATE	ED CHILD SUPPO	RT EXCE	DS 70% OF N	ET INCOME
		ı. cacıı	(2000)	
Payor's total monthly child support obligation as calcul- support amount of \$70 per child and is greater than 70% o				
	n rayors het meon	ie iroin the	Table of fileons	es (3094).
Check "X" when using this form.	ata and that David	4441	1.1. 1.11	-4 -1 U4
I request a finding that an exceptional circumstance exist Line 14 of the CSGW be limited to either 70% of Payor's no				
higher of the two numbers the total support for the 22-hild				
for monthly child care expenses listed on Line 15 (\$0) and				
directly by Payor, the remaining child support obligation of				ion are paid
, , , , , , , , , , , , , , , , , , , ,				TABLE C. HIVE

- ii. Support of Additional Legal Children If the total of (a) the amount of child support for the subject child(ren) as calculated by the Worksheet and (b) the amount of child support for child(ren) the Payor is required to support is greater than the Payor's net income (as set forth in the Table of Incomes), then child support for (each of) the subject child(ren) may be set at the higher of the following:
  - aa. The amount obtained by dividing the obligor's net income by the total number of all of the children the obligor has a legal obligation to support, including the subject child(ren); or
  - bb. \$70.00 per child.

The obligor bears the burden of proof of establishing support of other children as an exceptional circumstance, modifying other child support orders and serving the appropriate documents (see §IV.E.).

monthly child support obligation for 2 children of the

marriage is \$461 (\$661 - \$200 = \$461) because he is required

to support 1 additional legal child from his prior marriage.

#### EXAMPLE #13 - SUPPORT OF ADDITIONAL LEGAL CHILDREN:

support obligation for 2 children of the marriage

should be \$661 ( $$330.67 \times 2 = $661.34$ ).

Divide Father's net income from Line 2 (\$992) by the total There are 2 children of number of legal the marriage, but Father has a children (3) to calculate Father has Check "X" Father has 1 legal total of 3 support for each of 3 1 additional when using child from his prior legal children. children = \$330.67. legal child. this form. marriage. X EXCEPTION REQUESTED BECAUSE PAYOR SUPPORTS 1 ADDITIONAL LEGAL CHILD(REN) A) Payor's total monthly child support obligation as calculated on Line 14 of the CSGW (\$928), divided by the number of children to be supported on Line 4 of the CSGW (2), equals \$464.00 per child. Is this arount per child greater than \$70 per child (the minimum support amount)? Yes X B) Payor support 1 dditional legal child(ren). If all of Payor's Net Income on Line 2 of the CSGW (\$992) is divided by the total number of children Payor is required to suppor (3) each child would receiv \$330.67 Is this amount per child less than the amount per child calculated on Line (A)? If the answers to both questions above is 'Yes,' you may request that the Court make the following finding: Due to Payor's obligation to support (and Payor's actual support of) additional children, I request a finding that an exceptional circumstance exists and that the support per child in this case be limited to the greater of the amount per child shown in Line (B) above \$330.67 or the State minimum per child of \$70. Using the higher of the two numbers the total support for the 2 children in this case would be \$661 per month. After deductions for monthly child care expense listed on Line 15 (\$0) and health insurance/cash medical cost listed on Line 16 (\$200), which are paid directly by Payor, the remaining child support obligation of Payor will be \$461) er month. Since Father pays \$200 per month for health insurance to Father's obligation for each of 3 children (2 of the marriage and 1 additional legal child) is cover the 2 children of the marriage, Father's obligation of \$330.67. Therefore, Father argues that his child \$661 must be reduced by \$200. Therefore, Father's total

- iii. Extraordinary Needs of Child(ren)/Other Parent When the subject child(ren), or the subject child(ren)'s other parent, have extraordinary needs (e.g., special educational and/or housing needs for a physically or emotionally disabled child) there may be an exceptional circumstance.<sup>5</sup>
  - iv. Other Payments for Legal Child/Other Parent Payments made by the obligor to or for the benefit of the subject child(ren), or the subject child(ren)'s other parent, where the payments are obligated to be made by law or court order, including payment for extraordinary medical needs, there may be an exceptional circumstance.<sup>6</sup>
  - v. <u>Support Exceeding Needs of Child(ren)</u> When the amount of child support as calculated by the Worksheet for the subject child(ren) exceeds the reasonable needs of the child(ren) based on the child(ren)'s appropriate standard of living, there may be an exceptional circumstance.<sup>7</sup>
  - vi. <u>Inability to Earn Income</u> Some child support obligors have net income of zero on the Table of Incomes (e.g. disabled, sick, incarcerated or involuntarily unemployed). Minimum child support of \$70 per month or other amounts, based upon the circumstances, may be set for such obligors. However, even a minimum support amount may be subject to exceptional circumstances warranting deviation from the amount.<sup>8</sup>
  - vii. <u>Joint Financial Obligations</u>: These Guidelines assume that the parents are economically separated, except for support orders. An exceptional circumstance deviation from the Guidelines' calculation may be warranted in certain situations, such as in divorce cases, pre-decree, where the parents still have joint financial obligations for costs that would normally be covered through child support. These costs might include without limitation, lodging, utilities, transportation, insurance, and education. The exceptional circumstance deviation, if any, would depend largely upon how the parents split these joint obligations.
  - viii. Other Exceptional Circumstances: The Court and OCSH have the discretion to find other exceptional circumstances.
- b. EXAMPLES OF WHERE NO EXCEPTIONAL CIRCUMSTANCES EXIST include (without limitation) the following:
  - i. Agreement for Lesser Amount While the parents' agreement to an amount of child support higher than the amount calculated according to the Worksheet may be enforceable, the parents' agreement for the payment of less than the amount of child support as calculated using the Worksheet is not by itself an exceptional circumstance.

- ii. Remarriage and New Family The remarriage of a child support obligor to an individual who has a child from another relationship is not an exceptional circumstance. 10
- iii. <u>Visitation Expenses</u> The need to pay transportation expenses relating to visitation is not an exceptional circumstance.<sup>11</sup>
- iv. <u>Heavy Debt</u> Ordinarily, the existence of heavy debts will not constitute an exceptional circumstance. 12
- v. <u>Private Education Expenses</u> The private education expenses of the subject child(ren) are considered as an expense to be paid from the SOLA portion of child support, and they are not an exceptional circumstance justifying greater-than-Guidelines child support, unless such expenses are so extraordinary that SOLA cannot adequately cover them, or if the child has been in private school with the agreement of the parents prior to separation.<sup>13</sup>
- c. SUMMARY OF CHILD SUPPORT PAYMENTS: Check the boxes to show which parent will pay child support to the other. Enter the amount of child support per child per month and the amount of total child support to be paid per month. Check the boxes to show which parent is responsible for the payment of child care and health insurance costs. See Example #5 above.

#### III. OTHER CHILD SUPPORT CONSIDERATIONS

#### A. ADULT DEPENDENT CHILDREN

All stipulations and orders for child support should expressly retain Court and OCSH jurisdiction to modify or extend child support.

Support for an adult child who is a full-time student according to the institution the child attends may continue until the child attains the age of 23 after considering these factors: (1) the adult child's earnings, (2) the adult child's property, (3) the adult child's needs, as well as (4) both parents' income and resources.

In appropriate circumstances, an educationally dependent adult child receiving educational support should be expected to contribute to his/her own self support through (1) part-time employment not harmful to the child's academic progress, or to other appropriate school-related pursuits, (2) grants, scholarships, and fellowships (tuition forgiveness), and (3) loans.<sup>14</sup>

Payments may be made directly to the educationally dependent adult child by agreement of the parents or by order of the court. Normally, a parent who receives child support for an educationally dependent adult child should pay for the child's room and board.

The Court in its discretion may order the parents of a disabled child to support their child beyond the age of majority, and beyond age 23, without regard to the child's educational status.

#### B. SOCIAL SECURITY

If Social Security benefits are being paid directly to the subject child(ren) due to the payor's retirement or disability, the payor shall receive credit for the amount of the Social Security benefits paid, subject to the right of the parent receiving such benefits on behalf of the child(ren) to challenge the amount of the credit. The payor's child support obligation being credited through the payments of Social Security benefits directly to the child(ren) shall not be paid through the Child Support Enforcement Agency. The payments will come directly to the recipient from Social Security. If the payor's child support obligation under the Guidelines is greater than the credit for Social Security benefits paid directly to the child(ren), only the difference shall be paid through the Child Support Enforcement Agency. If the amount of the Social Security benefits exceeds the amount of payor's child support obligations as calculated by the Worksheet, the excess shall be deemed as a gift to the child(ren).

#### C. MODIFYING CHILD SUPPORT

A request for suspension, termination or modification of child support may be filed either with the Court or OCSH. <sup>15</sup> A parent has a right to request that the Court or OCSH review and possibly adjust child support not more than once every three (3) years without having to show a change in circumstances. <sup>16</sup> The most current Guidelines shall be used to calculate the adjusted child support obligation.

If three (3) years have <u>not</u> passed since the last child support order, a parent must establish a sufficient basis for a hearing and may only request a review and possible adjustment on the following basis:

1. There is a <u>change in circumstances</u> of either parent or any child of the parents since the entry of the last child support order. <sup>17</sup> The "circumstances" that must change involve the considerations used to calculate the previous amount of support. The change in at least one of the circumstances has to be <u>substantial or material</u> in order to modify child support. <sup>18</sup>

Possible material changes include, but are not limited to:

- a. Increases or decreases in the income of either parent;
- b. Modification of custody or visitation;
- c. Increases or decreases in child care expenses; and/or
- d. Increases or decreases in health insurance.
- When the Court establishes <u>new or modified Guidelines</u>, a material change of circumstances will be presumed if the child support amount as calculated by the new or modified Guidelines is either ten percent (10%) greater or less than the support amount in the existing support order as calculated by the earlier Guidelines. <sup>19</sup>

Parents are encouraged to carefully consider all circumstances before requesting a modification since child support may go up even when the request is for a decrease and it may go down even when the request is for an increase.<sup>20</sup>

In Court actions, adult children for whom support is being paid must receive notice of any action to establish, modify, or terminate his/her support.

#### D. PRIVATE HEALTH INSURANCE AND CASH MEDICAL SUPPORT

The parents' responsibility to provide for the medical support of their child(ren) must be addressed in the order for support. Either or both parents may be ordered to provide for the medical support needs of their child(ren).

An order for either parent to provide private health insurance for the subject child(ren) may be issued if it is reasonable in cost (Medicaid, Quest, and other state and/or federally funded health insurance, are not considered privately obtained health insurance). The cost of private health insurance is considered reasonable if the amount does not exceed ten percent (10%) of the net income, as determined by the Table of Incomes, of the parent responsible for providing the private health insurance coverage. In applying the ten percent (10%) standard for the cost of private health insurance, the cost is the amount the parent would pay monthly for the child(ren)'s coverage over the cost of single person coverage or the additional cost to include the child(ren) to an existing plan with other family members, whichever is less.

In addition to the cost, private health insurance is considered reasonable in availability if the insured's medical care provider is located:

- (i) within the state on the same island as the subject child(ren); or
- (ii) outside the state-within 30 miles or 30 minutes from the primary residence of the subject child(ren);

provided, however, that the Courts and OCSH may consider other factors relevant to the subject child(ren).

Where private health insurance is not available to either parent or is not reasonable in cost or availability, a parent shall be ordered to make cash medical support payments of ten percent (10%) of the parent's net income as determined by the Table of Incomes. The cash medical support amount must be ordered separately from the calculated child support amount and shall be included on Line 6 and on Line 16 (for the parent who pays) of the Guidelines.

If determined to be in the child(ren)'s best interest, the Court and OCSH may order a parent to provide private health insurance for the subject child(ren) in excess of ten percent (10%) of net income. If this occurs, the Court or OCSH may also determine whether it is in the best interest of the child(ren) to enter an order for the parent not providing private health insurance to make cash medical support payments in an amount up to ten percent (10%) of the parent's net income as determined by the Table of Incomes.

#### E. FOR INDIVIDUALS WITH INCOME OVER \$13,000 PER MONTH

- 1. For self-employed individuals with income over \$13,000 per month (see \$III.F.2.).
- 2. For individuals employed by others with income over \$13,000 per month.

NET INCOME FOR GUIDELINES PURPOSES is determined by:

- a. Adding the gross monthly income from all sources (see §IV.H.1.).
- b. Subtracting all three taxes:
- (i) FICA RELATED TAX

\$681 plus 1.45% (.0145) times income over \$8,900

(ii) STATE OF HAWAI'I TAX \$268 plus 8.25% (.0825) times income over \$4,000

(iii) FEDERAL TAX

for incomes up to but not over \$14,295: \$1,395 plus 28%

(.28) times income over \$6,854

for incomes over \$14,295 but not over \$31,079: \$3,480

plus 33% (.33) times income over \$14,295

for incomes over \$31,079: \$9,018 plus 35% (.35) times

income over \$31,079

3. Subtracting \$791 (after-tax poverty level self support in Hawai'i).

GROSS INCOME			
PER MONTH	\$		
FICA			
STATE OF HAWAI'I TAX		dieury zug d'	
FEDERAL TAX	_		
SELF-SUPPORT	_	\$791	17
<b>NET INCOME</b>			
FOR WORKSHEET	Γ\$		

4. SOLA INCOME is Gross Income Per Month Less \$1,038.

#### F. FOR SELF-EMPLOYED INDIVIDUALS

1. **SELF-EMPLOYED** individuals with income under \$13,000 per month may use \$III.F.2.) below or the Table of Incomes. Self-employed individuals must report gross income minus ordinary, necessary and reasonable business/operating expenses, including a reasonable amount for ordinary wear and tear of capital assets and minus one-half of self-employment taxes (refer to tax returns). The Court or OCSH will determine what (if any) depreciation<sup>21</sup> may be subtracted.

Gross income from self-employment or ownership in a separate entity regardless of format of tax reporting (Schedule C self employment, business format such as corporation, corporation reporting as an "S" tax status corporation, partnership or other entity, e.g. LLC, regardless of the form of tax reporting) including rents, royalties, and other benefits allocated to an individual for such a business, agency payments, independent contractor payments or other payments, reduced by those reasonable and necessary business expenses excluding fringe benefits such as those listed in §IV.H.1. and adjusted for such items as economic depreciation that represent current deductions of expenses actually benefitting future years. As an example, the expense of direct deduction of depreciable assets in the year of acquisition should be spread over the assets' useful life.

The Table of Incomes reduces gross income to net income by subtracting state and federal taxes for filing single claiming one exemption, Social Security (FICA) at 7.65% to the current social security tax old age limit of \$106,800 annually (\$8,900 per month), 1.45% Medicare tax on earned income above this level, and \$791 (after tax poverty level self support). The self-employed individual pays a 15.3% Self-Employment Tax on net income from self employment up to \$106,800 annually (\$8,900 per month) and 2.9% Self-Employment Tax on self-employment income above this limit. In addition, an individual with self-employment income and self-employment tax deducts as an adjustment for Adjusted Gross Income one half of the self-employment tax.

## 2. FOR SELF-EMPLOYED INDIVIDUALS WITH INCOME OVER \$13,000 PER MONTH<sup>22</sup>

NET INCOME FOR GUIDELINES PURPOSES IS DETERMINED IN THREE (3) STEPS

#### STEP ONE (1)

Adding the gross monthly earned income from all sources

Deduct any allowable ordinary and necessary expenses (see §III.F.1.)

Calculate net self-employment income (gross less allowed expenses)

Multiply the net self-employment income by 92.35% (.9235) to calculate the amount subject to Self-Employment Tax

Calculate the self-employment tax on 92.35% of net self-employment income: 15.3% on net earned income up to \$8,900 per month and 2.9% on net earned income above that amount

#### STEP TWO (2)

Net Self-Employment Income as calculated above. Add all other remaining nonearned income for Total Income Subject to Tax. Deduct ½ of the Self-Employment Tax

Calculate State and Federal Tax on the result using the applicable tables

#### STEP THREE (3)

Start with Total Income Subject To Tax

#### Subtract

Self-Employment Tax
State Income Tax
Federal Income Tax
Self-Support of \$791 (after tax poverty level self-support in Hawai'i

Equals Net Income for Worksheet.

State of Hawaii tax is calculated using the Hawaii rates initially in effect as of January 1, 2009 calculated on a monthly basis: \$268 plus 8.25% (.0825) times income over \$4,000

Federal Taxes are calculated using the federal rates initially in effect as of January 1, 2009, calculated on a monthly basis without consideration of special rates (e.g. capital gains, qualifying dividends). For incomes up to but not over \$14,295: \$1,395 plus 28% (.28) times income over \$6,854. For incomes over \$14,295 but not over \$31,079: \$3,480 plus 33% (.33) times income over \$14,295. For incomes over \$31,097: \$9,018 plus 35% (.35) times incomes over \$31,097

#### STEP ONE (1)

ALL GROSS MONTHLY EARNED		
INCOME FROM ALL SOURCES	\$	
LESS ALLOWABLE ORDINARY AND		
NECESSARY EXPENSES		
RELATED TO THAT INCOME	JEVA TUV	
NET SELF-EMPLOYMENT INCOME	=	(A)
NET SELF-EMPLOYMENT INCOME		
SUBJECT TO SELF-EMPLOYMENT		
TAX: (A) TIMES .9235	\$	(B)

SELF-EMPLOYMENT TAX ON FIRST \$8,900 MONTHLY NET SELF-EMPLOYMENT INCOME: \$1,361.70 OR IF (B) IS LESS THAN \$8900, (B) TIMES .153		_
PLUS SELF-EMPLOYMENT TAX ON MONTHLY NET SELF-EMPLOYMENT INCOME OVER \$8,900: IF (B) IS GREATER THAN \$8900, (B) LESS \$8900 TIMES .029	+	-
TOTAL SELF-EMPLOYMENT TAX		_ (C)
STEP TWO (2)		
NET SELF-EMPLOYMENT INCOME CALCULATED ABOVE (A)		_
ADD ALL OTHER NON-EARNED INCOME FOR TOTAL INCOME	+	
TOTAL INCOME SUBJECT TO TAX	=	_ (D)
LESS ONE-HALF (50%) NET SELF- EMPLOYMENT TAX: (C) TIMES .5		_
NET INCOME SUBJECT TO TAX CALCULATION	=	_ (E)
STATE OF HAWAII TAX: (E) LESS \$4,000, TIMES .0825, PLUS \$268		_ (F)
FEDERAL TAX – INCOMES UP TO BUT NOT OVER \$14,295: (E) LESS \$6,854, TIMES .28, PLUS \$1,395		_ (G1)
OR INCOMES OVER \$14,295 BUT NOT OVER \$31,079: (E) LESS \$14,295, TIMES .33, PLUS \$3,480		(G2)
OR INCOMES OVER \$31,079: (E) LESS \$31,079, TIMES .35, PLUS \$9,018	g n	_ (G3)

STEP THREE (3)

TOTAL INCOME SUBJECT TO TAX (D) ABOVE  LESS TOTAL SELF-EMPLOYMENT TAX (C) ABOVE  -	
LESS STATE OF HAWAII TAX (F) ABOVE -	
LESS FEDERAL TAX (G1) OR (G2) OR (G3) ABOVE -	
LESS SELF-SUPPORT - 791	
EQUALS NET INCOME FOR WORKSHEET =	

3. SOLA INCOME is total monthly gross income (see §IV.H.1.) less ordinary & necessary monthly expenses (see §III.F.1.) less \$1,038.

#### IV. TERMS

- A. ALLOCATION OF AWARD PER CHILD shall be done by dividing child support equally per child within the pending case or hearing. For example, if child support for three (3) children is \$300 per month, the award of child support is \$100 per month per child for a total of \$300.
- B. ASSETS FOR PAYMENT OF SUPPORT may be applied when a parent has inadequate income to meet his/her child support obligation. If the parent owns assets, he/she may be required to convert all or some portion of said assets to cash for payment of support.
- C. BASE PRIMARY CHILD SUPPORT is the minimum amount of child support needed to provide for the children's basic living needs in the State of Hawaii.
- D. **CHILD CARE EXPENSES** are those actually paid and are needed to allow the custodial parent(s) to work or attend vocational education or training. Child care expenses reflected in the Worksheet should be reasonable considering the financial circumstances of the parents, should not exceed the level required to provide reasonable care for the children and should be allowed only if the custodial parent is employed or attending vocational training.

#### E. CHILDREN:

- 1. **LEGAL CHILDREN** means those recognized by statute or court order.
- 2. **NUMBER OF CHILDREN** means the number of children of the parents for whom child support is being calculated in the pending case or hearing.

F. **CHILD SUPPORT NEED** covers minimum monthly needs and costs above the cost of the parent to meet his/her own housing, food and other minimum essential needs. Minimum child support needs also include the cost of health insurance and child care expenses. The minimum child support needs are calculated on lines 4-7 of the Worksheet.

#### G. **CUSTODY**:

- 1. **EQUAL TIME-SHARING** means that each parent has the child(ren) approximately 183 overnights per year.<sup>23</sup>
- 2. **EXTENSIVE TIME-SHARING** means that a parent has the child(ren) more than 143 overnights, but less than 183 overnights, per year.
- 3. **PHYSICAL CUSTODY** for child support purposes is based on the number of overnights that the child(ren) spend(s) with a parent.
- 4. **SOLE PHYSICAL CUSTODY** for child support purposes means that a parent has the child(ren) for more than 222 overnights per calendar year.
- 5. **SPLIT CUSTODY** means that one parent has sole physical custody of one or more of the children and the other parent has sole physical custody of the remaining child(ren).

#### H. INCOME:

1. **GROSS INCOME** is the total of all incomes of the parent averaged on a monthly basis before taxes, Social Security and other deductions (see §III.F.).

Gross income includes income from all sources that are regular and consistent, including but not limited to:

- a. Employment salaries and wages, tips, commissions, bonuses, profit sharing, deferred compensation, severance pay, and stock options;
- b. Income from overtime and second jobs that occur on a regular basis;
- c. Spousal support received;
- d. Investment income, such as interest, tax exempt interest, dividend income, capital gain income from mutual funds, other capital gains that are of a recurring nature ("recurring nature" is indicated by capital gains regularly reported in the parent's income tax return such gains do not have to be the same amount each year);
- e. Pension income;
- f. Trust or estate income;
- g. Annuities;
- h. Social Security benefits received by the parent (see §III.B.);
- i. Veteran's benefits received;

#### IV. TERMS

- j. Military base and special pay and allowances, such as basic allowance for housing (BAH), basic allowance for subsistence (BAS), hazardous duty pay, cost-of-living allowance (COLA), selective reenlistment bonus (SRB), retired/retainer pay, reserve pay, etc.;
- k. National Guard and reserve drill pay;
- Benefits received in place of earned income, such as workers' compensation benefits, unemployment insurance benefits, strike pay and disability insurance benefits;
- m. Monetary gifts, lottery and gambling winnings that are regular and consistent;<sup>24</sup>
- n. Income from contractual agreements;
- o. Income from self-employment (see §III.F.);
- p. Fringe benefits, such as use of company car, free housing and reimbursed expenses which reduce personal living expenses; and
- q. Other income.

Gross income does <u>not</u> include spousal support or any benefits received from a needs-based public assistance program, including but not limited to:

- a. Temporary Assistance to Needy Families (TANF);
- b. Supplemental Security Income (SSI);
- c. Food Stamps;
- d. Section 8 Housing Allowances;
- e. General Assistance Grants;
- f. Pell Grants and benefits received from the Jobs Training Partnership Act; and
- g. Special Supplemental Nutrition Program for Women, Infants, and Children (WIC).
- 2. **IMPUTED INCOME** may be used when a parent is not employed full-time or is employed below full earning capacity. The reasons for this limitation must be considered.

If a parent's income is limited in order to care for the child(ren) to whom the parents owe a joint legal responsibility, at least one of whom is younger than 3 years old, then no additional income will be imputed to that parent.

If a parent's income is limited for any other reason, the parent's income will be determined according to his or her income capacity in the local job market, considering both the reasonable needs of the child(ren) and the reasonable work aspirations of the parent.

If any custodial parent (with a child more than 3 years old) who is mentally and physically able to work, remains at home and does not work, no less than thirty (30) hours of weekly earning at the minimum wage may be imputed to that parent's income.

- 3. **NET INCOME** is calculated by deducting from gross income:
  - (a) 2009 state and federal taxes and 2009 FICA taxes, in effect on January 1, 2009, for a single taxpayer claiming one exemption, and
  - (b) an additional \$791 for after tax poverty level self support.

Net Income is <u>not</u> take-home pay. Net income is not actual disposable net income. The taxes used in this calculation are not necessarily the actual taxes paid by the parent.

- 4. **STANDARD OF LIVING ADJUSTMENT (SOLA) INCOME** is gross income minus \$1,038, based on the 2009 federal poverty guidelines for minimum food, clothing shelter and other essential needs of the parent.
- 5. **TABLE OF INCOMES** lists the Monthly Gross Income, Net Income, and Standard of Living Adjustment (SOLA) Income. It also calculates 70% of Net Income.
- I. MAXIMUM CHILD SUPPORT means that the Total Support Obligation for a parent generally should not exceed that parent's Net Income on Line 2, if the Net Income exceeds \$70 per child.

#### J. MEDICAL:

- 1. **CASH MEDICAL** is a provision required by the National Office of Child Support Enforcement. Where private health insurance is not available to either parent or is not reasonable in cost or availability, a parent shall be ordered to make cash medical support payments of ten percent (10%) of the parent's net income as determined by the Table of Incomes. The cash medical support amount must be ordered separately from the calculated child support amount and shall be included on Line 6 and on Line 16 (for the parent who pays) of the Guidelines.
- 2. **HEALTH INSURANCE** includes coverage obtained through a private insurance company. Medicaid, Quest, and other state and/or federally funded health insurance, are not considered privately obtained health insurance. Privately obtained dental, drug, and vision insurance coverage may be ordered as a part of health insurance by the Court or OCSH where reasonable in cost and availability or is in the best interest of the child(ren) (see §III.D.). The Monthly Health Insurance Expense for Line 6 is the amount that a parent pays monthly for the child(ren)'s coverage over the cost of single person coverage or the additional cost to include the child(ren) to an existing plan with other family members.
- K. **MINIMUM CHILD SUPPORT** is \$70 per month per child. However, exceptional circumstances may apply (see §II.B.2.).
- L. **MONTHLY AMOUNTS** shall be used to present all information to the Court, CSEA or OCSH. Where a parent receives weekly income, multiply the weekly amount by 52 pay periods and divide by 12 months to arrive at a correct monthly amount. Where a parent receives income twice a month (such as on the 1st and 15th of the month) multiply the

#### IV. TERMS

semimonthly amount by 2 to arrive at a correct monthly amount. Where a parent receives income every two weeks (such as every other Friday) multiply the biweekly amount by 26 pay periods per year and divide by 12 months to arrive at a correct monthly amount.

- M. **OBLIGOR** is the parent who makes a child support payment to the other parent. An "Obligor" is the same as a "Payor."
- N. **PARENT** as used in these Guidelines means any person with a legal obligation of support to a dependent child(ren) and/or adult dependent child(ren).
- O. **PAYOR** is the person who makes a child support payment to the other parent. A "Payor" is the same as an "Obligor."
- P. PRIMARY CHILD SUPPORT NEEDS means the minimum amount of child support needed to provide for the children's basic living needs in the State of Hawaii (aka "Base Primary Support") plus expenses for child care and health insurance.
- Q. **RECIPIENT** is the person who receives a child support payment.
- R. STANDARD OF LIVING ADJUSTMENT (SOLA) allows the child(ren) to share in the parents' income above the parents' basic needs so that the child(ren) can appropriately benefit from the parent's higher standard of living. The SOLA amount is calculated on lines 8-12 of the Worksheet.
- S. **TOTAL CHILD SUPPORT NEED** is the Primary Child Support Need and the SOLA support that would be available and used by the parents on behalf of the child(ren) had the parents remained in one household. The total child support need is calculated on line 13.

<sup>&</sup>lt;sup>1</sup> HAW.REV.STAT. §§576E-15 and 580-47(a).

<sup>&</sup>lt;sup>2</sup> HAW.REV.STAT. §§571-52.5, 576D-3(b)(3) and 576D-7.

<sup>&</sup>lt;sup>3</sup> HAW.REV.STAT. §§576E-2(3) and 576E-10.

<sup>&</sup>lt;sup>4</sup> HAW.REV.STAT. §§576E-2 and 576E-3.

<sup>&</sup>lt;sup>5</sup> See CSEA v. John Doe & Jane Doe, 104 Hawaii 449, 91 P.3d 1092 (App. 2004).

<sup>&</sup>lt;sup>6</sup> See Matsunaga v. Matsunaga, 99 Hawaii 157, 53 P.3d 296 (App. 2002).

<sup>&</sup>lt;sup>7</sup> See CSEA v. John Doe & Jane Doe, 104 Hawaii 449, 91 P.3d 1092 (App. 2004).

<sup>8</sup> See CSEA v. John Doe, 98 Hawaii 58, 41 P.3d 720 (App. 2001); Richardson v. Richardson, 8 Haw.App. 446, 808 P.2d 1279 (1991).

Ching v. Ching, 7 Haw.App. 221, 751 P.2d 93 (1988); Napoleon v. Napoleon, 59 Haw. 619, 585 P.2d 1270 (1978); Blackshear v. Blackshear, 52 Haw. 480, 478 P.2d 852 (1971).

<sup>&</sup>lt;sup>10</sup> Mack v. Mack, 7 Haw.App. 171, 749 P.2d 478 (2004).

See <u>Dring v. Dring</u>, 87 Haw. 369, 956 P.2d 1301 (App. 1998).

- <sup>12</sup> See CSEA v. Mazzone, 88 Hawaii 456, 967 P.2d 653 (App. 1998).
- <sup>13</sup> See Mark v. Mark, 9 Hawaii 184, 828 P.2d 1291 (App. 1992).
- <sup>14</sup> Nabarrete v. Nabarrete, 86 Hawaii 368, 949 P.2d 208 (App. 1997).
- 15 HAW.REV.STAT. §576E-14(a).
- <sup>16</sup> HAW.REV.STAT. §§576D-7(e) and 576E-14(d).
- 17 HAW.REV.STAT. §§576D-7(e) and 576E-14(d).
- <sup>18</sup> HAW.REV.STAT. §§ 576D-7(e) and 580-47(e), *Davis v. Davis*, 3 Haw. App. 501, 653 P.2d 1167 (1982).
- <sup>19</sup> HAW.REV.STAT. §§576D-7(d) and 576E-14(c).
- <sup>20</sup> Yasumura v. CSEA, 118 P.3d 1145, 108 Haw. 202 (App. 2005).
- Depreciation and/or amortization allowed or allowable under the Internal Revenue Code of 1986 as amended will generally exceed a reasonable amount for ordinary wear and tear. Such adjustments should not be made for minor levels of depreciation or amortization. If any method other than straight line depreciation over the estimated useful life of a capital asset is used, then a suggested estimate of economic depreciation may be found in the Class Life Asset Depreciation Range System (ADR) generated by the Internal Revenue Service.
- Individuals with income under \$13,000 per month where the primary income comes from self-employment income may use this schedule. Use the schedule to STEP 2 Letter E, NET INCOME SUBJECT TO TAX CALCULATION, then go to regular tables for that amount. SOLA income calculated in the normal manner.
- <sup>23</sup> See Haw.Rev.Stat. §571-46.1.
- <sup>24</sup> Sussman v. Sussman, 112 Hawaii 437, 146 P.3d 437 (App. 2006).

GROSS INC	ONAE	NET	SOLA	70% OF	GROSS INC	ORAE	NCT	COLA	700/ 0
ROM	TO	INCOME	INCOME	NET	FROM	TO	NET INCOME	SOLA INCOME	70% O
\$0.00	\$750	\$0	\$0	\$0	\$3,700.01	\$3,750	\$1,775	\$2,662	\$1,
\$750.01	\$800	\$0	\$0	\$0	\$3,750.01	\$3,800	\$1,805	\$2,712	\$1,
\$800.01	\$850	\$0	\$0	\$0	\$3,800.01	\$3,850	\$1,835	\$2,762	\$1,
\$850.01	\$900	\$0	\$0	\$0	\$3,850.01	\$3,900	\$1,864	\$2,812	\$1,
\$900.01	\$950	\$0	\$0	\$0	\$3,900.01	\$3,950	\$1,894	\$2,862	\$1,
\$950.01	\$1,000	\$0	\$0	\$0	\$3,950.01	\$4,000	\$1,924	\$2,912	\$1,
\$1,000.01	\$1,050	\$0	\$0	\$0	\$4,000.01	\$4,050	\$1,954	\$2,962	\$1,
\$1,050.01	\$1,100	\$9	\$12	\$6	\$4,050.01	\$4,100	\$1,983	\$3,012	\$1,
\$1,100.01	\$1,150	\$45	\$62	\$32	\$4,100.01	\$4,150	\$2,013	\$3,062	\$1,
\$1,150.01	\$1,200	\$80	\$112	\$56	\$4,150.01	\$4,200	\$2,042	\$3,112	\$1,
\$1,200.01	\$1,250	\$116	\$162	\$81	\$4,200.01	\$4,250	\$2,072	\$3,162	\$1,
\$1,250.01	\$1,300	\$151	\$212	\$106	\$4,250.01	\$4,300	\$2,101	\$3,212	\$1,
\$1,300.01	\$1,350	\$186	\$262	\$130	\$4,300.01	\$4,350	\$2,131	\$3,262	\$1,
\$1,350.01	\$1,400	\$222	\$312	\$155	\$4,350.01	\$4,400	\$2,160	\$3,312	\$1,
\$1,400.01	\$1,450	\$257	\$362	\$180	\$4,400.01	\$4,450	\$2,190	\$3,362	\$1,
\$1,450.01	\$1,500	\$292	\$412	\$204	\$4,450.01	\$4,500	\$2,219	\$3,412	\$1,
\$1,500.01	\$1,550	\$327	\$462	\$229	\$4,500.01	\$4,550	\$2,249	\$3,462	\$1,
\$1,550.01	\$1,600	\$363	\$512	\$254	\$4,550.01	\$4,600	\$2,279	\$3,512	\$1,
\$1,600.01	\$1,650	\$398	\$562	\$279	\$4,600.01	\$4,650	\$2,308	\$3,562	\$1, \$1,
\$1,650.01	\$1,700	\$433	\$612	\$303	\$4,650.01	\$4,700	\$2,338	\$3,612	\$1, \$1,
\$1,700.01	\$1,750	\$468	\$662	\$328	\$4,700.01	\$4,750	\$2,367	\$3,662	\$1,
\$1,750.01	\$1,800	\$503	\$712	\$352	\$4,750.01	\$4,800	\$2,397	\$3,712	\$1,
\$1,800.01	\$1,850	\$538	\$762	\$377	\$4,800.01	\$4,850	\$2,426	\$3,762	\$1,
\$1,850.01	\$1,900	\$573	\$812	\$401	\$4,850.01	\$4,900	\$2,426	\$3,762	\$1, \$1,
\$1,900.01	\$1,950	\$609	\$862	\$426	\$4,900.01	\$4,950	\$2,485	\$3,862	\$1,
\$1,950.01	\$2,000	\$644	\$912	\$451	\$4,950.01	\$5,000	\$2,515	\$3,912	\$1, \$1,
\$2,000.01	\$2,050	\$679	\$962	\$475	\$5,000.01	\$5,050	\$2,545	\$3,962	\$1, \$1,
\$2,050.01	\$2,100	\$713	\$1,012	\$499	\$5,050.01	\$5,100	\$2,574	\$4,012	\$1, \$1,
\$2,100.01	\$2,150	\$748	\$1,062	\$524	\$5,100.01	\$5,150	\$2,604		
\$2,150.01	\$2,200	\$783	\$1,112	\$548	\$5,150.01	\$5,200	\$2,633	\$4,062 \$4,112	\$1, \$1,
\$2,200.01	\$2,250	\$818	\$1,162	\$573	\$5,200.01	\$5,250	\$2,663	\$4,162	\$1,
\$2,250.01	\$2,300	\$853	\$1,212	\$597	\$5,250.01	\$5,300	\$2,692	\$4,212	\$1,
\$2,300.01	\$2,350	\$888	\$1,262	\$622	\$5,300.01	\$5,350	\$2,722	\$4,262	\$1, \$1,
\$2,350.01	\$2,400	\$923	\$1,312	\$646	\$5,350.01	\$5,400	\$2,751		\$1, \$1,
\$2,400.01	\$2,450	\$958	\$1,362	\$671	\$5,400.01	\$5,450	\$2,731	\$4,312	
\$2,450.01	\$2,500	\$992	\$1,412	\$694	\$5,450.01	\$5,500	\$2,781	\$4,362 \$4,412	\$1, \$1,
\$2,500.01	\$2,550	\$1,027	\$1,462	\$719	\$5,500.01	\$5,550	\$2,840	\$4,412	\$1, \$1,
\$2,550.01	\$2,600	\$1,062	\$1,512	\$743	\$5,550.01	\$5,600			
\$2,600.01	\$2,650	\$1,002	\$1,562	\$768	\$5,600.01	\$5,650	\$2,870 \$2,899	\$4,512 \$4,562	\$2, \$2,
\$2,650.01	\$2,700	\$1,037	\$1,612	\$792	\$5,650.01	\$5,700			
\$2,700.01	\$2,750	\$1,152	\$1,662	\$817	\$5,700.01		\$2,929	\$4,612	\$2,
\$2,750.01	\$2,800	\$1,202	\$1,712	\$841	\$5,750.01	\$5,750 \$5,800	\$2,958 \$2,988	\$4,662	\$2,
\$2,800.01	\$2,850	\$1,237	\$1,762	\$866	\$5,800.01			\$4,712 \$4,762	\$2,
\$2,850.01	\$2,900	\$1,269	\$1,762	\$888		\$5,850	\$3,017		\$2,
\$2,900.01	\$2,950				\$5,850.01 \$5,900.01	\$5,900	\$3,047	\$4,812	\$2,
		\$1,299	\$1,862	\$909		\$5,950	\$3,076	\$4,862	\$2,
\$2,950.01	\$3,000	\$1,329	\$1,912	\$930	\$5,950.01	\$6,000	\$3,106	\$4,912	\$2,
\$3,000.01	\$3,050	\$1,359	\$1,962	\$951	\$6,000.01	\$6,050	\$3,136	\$4,962	\$2,
\$3,050.01	\$3,100	\$1,389	\$2,012	\$972	\$6,050.01	\$6,100	\$3,165	\$5,012	\$2,
\$3,100.01	\$3,150	\$1,418	\$2,062	\$993	\$6,100.01	\$6,150	\$3,195	\$5,062	\$2,
\$3,150.01	\$3,200	\$1,448	\$2,112	\$1,014	\$6,150.01	\$6,200	\$3,224	\$5,112	\$2,
\$3,200.01	\$3,250	\$1,478	\$2,162	\$1,035	\$6,200.01	\$6,250	\$3,254	\$5,162	\$2,
\$3,250.01	\$3,300	\$1,508	\$2,212	\$1,056	\$6,250.01	\$6,300	\$3,283	\$5,212	\$2,
\$3,300.01	\$3,350	\$1,537	\$2,262	\$1,076	\$6,300.01	\$6,350	\$3,313	\$5,262	\$2,
\$3,350.01	\$3,400	\$1,567	\$2,312	\$1,097	\$6,350.01	\$6,400	\$3,342	\$5,312	\$2,
\$3,400.01	\$3,450	\$1,597	\$2,362	\$1,118	\$6,400.01	\$6,450	\$3,372	\$5,362	\$2,
\$3,450.01	\$3,500	\$1,627	\$2,412	\$1,139	\$6,450.01	\$6,500	\$3,401	\$5,412	\$2,
\$3,500.01	\$3,550	\$1,656	\$2,462	\$1,159	\$6,500.01	\$6,550	\$3,431	\$5,462	\$2,
\$3,550.01	\$3,600	\$1,686	\$2,512	\$1,180	\$6,550.01	\$6,600	\$3,461	\$5,512	\$2,
\$3,600.01	\$3,650	\$1,716	\$2,562	\$1,201	\$6,600.01	\$6,650	\$3,490	\$5,562	\$2,
\$3,650.01	\$3,700	\$1,745	\$2,612	\$1,222	\$6,650.01	\$6,700	\$3,520	\$5,612	\$2,

GROSS INCO		NET	SOLA	70% OF
FROM	TO \$6.750	INCOME \$3.540	INCOME	NET \$2.484
\$6,700.01	\$6,750	\$3,549	\$5,662	\$2,484
\$6,750.01	\$6,800	\$3,579	\$5,712	\$2,505
\$6,800.01	\$6,850	\$3,608	\$5,762	\$2,526
\$6,850.01	\$6,900	\$3,638	\$5,812	\$2,547
\$6,900.01	\$6,950	\$3,667	\$5,862	\$2,567
\$6,950.01	\$7,000	\$3,695	\$5,912	\$2,587
\$7,000.01	\$7,050	\$3,723	\$5,962	\$2,606
\$7,050.01	\$7,100	\$3,751	\$6,012	\$2,626
\$7,100.01	\$7,150	\$3,779	\$6,062	\$2,645
\$7,150.01	\$7,200	\$3,807	\$6,112	\$2,665
\$7,200.01	\$7,250	\$3,835	\$6,162	\$2,685
\$7,250.01	\$7,300	\$3,863	\$6,212	\$2,704
\$7,300.01	\$7,350	\$3,891	\$6,262	\$2,724
\$7,350.01	\$7,400	\$3,919	\$6,312	\$2,743
\$7,400.01	\$7,450	\$3,947	\$6,362	\$2,763
\$7,450.01	\$7,500	\$3,975	\$6,412	\$2,783
\$7,500.01	\$7,550	\$4,003	\$6,462	\$2,802
\$7,550.01	\$7,600	\$4,031	\$6,512	\$2,822
\$7,600.01	\$7,650	\$4,059	\$6,562	\$2,841
\$7,650.01	\$7,700	\$4,087	\$6,612	\$2,861
\$7,700.01	\$7,750	\$4,116	\$6,662	\$2,881
\$7,750.01	\$7,800	\$4,144	\$6,712	\$2,901
\$7,800.01	\$7,850	\$4,172	\$6,762	\$2,920
\$7,850.01	\$7,900	\$4,200	\$6,812	\$2,940
\$7,900.01	\$7,950	\$4,228	\$6,862	\$2,960
\$7,950.01	\$8,000	\$4,256	\$6,912	\$2,979
\$8,000.01	\$8,050	\$4,284	\$6,962	\$2,999
\$8,050.01	\$8,100	\$4,312	\$7,012	\$3,018
\$8,100.01	\$8,150	\$4,340	\$7,062	\$3,038
\$8,150.01	\$8,200	\$4,368	\$7,112	\$3,058
\$8,200.01	\$8,250	\$4,396	\$7,162	\$3,077
\$8,250.01	\$8,300	\$4,424	\$7,212	\$3,097
\$8,300.01	\$8,350	\$4,452	\$7,262	\$3,110
\$8,350.01	\$8,400	\$4,480	\$7,312	\$3,130
\$8,400.01	\$8,450	\$4,508	\$7,362	\$3,150
\$8,450.01	\$8,500	\$4,536	\$7,412	\$3,17
\$8,500.01	\$8,550	\$4,564	\$7,462	\$3,19
\$8,550.01	\$8,600	\$4,592	\$7,512	\$3,21
\$8,600.01	\$8,650	\$4,620	\$7,562	\$3,23
\$8,650.01	\$8,700	\$4,648	\$7,612	\$3,25
\$8,700.01	\$8,750	\$4,677	\$7,662	\$3,27
\$8,750.01	\$8,800	\$4,705	\$7,712	\$3,29
\$8,800.01	\$8,850	\$4,733	\$7,762	\$3,31
\$8,850.01	\$8,900	\$4,761	\$7,812	\$3,33
\$8,900.01	\$8,950	\$4,789	\$7,862	\$3,35
\$8,950.01	\$9,000	\$4,820	\$7,912	\$3,37
\$9,000.01	\$9,050	\$4,851	\$7,962	\$3,39
\$9,050.01	\$9,100	\$4,882	\$8,012	\$3,41
\$9,100.01	\$9,150	\$4,913	\$8,062	\$3,43
\$9,150.01	\$9,200	\$4,945	\$8,112	\$3,46
\$9,200.01	\$9,250	\$4,976	\$8,162	\$3,48
\$9,250.01	\$9,300	\$5,007	\$8,212	\$3,50
\$9,300.01	\$9,350	\$5,038	\$8,262	\$3,52
\$9,350.01	\$9,400	\$5,069	\$8,312	\$3,54
\$9,400.01	\$9,450	\$5,100	\$8,362	\$3,57
			\$8,412	\$3,59
\$9,450.01	\$9,500	\$5,131		
\$9,500.01	\$9,550	\$5,163	\$8,462	\$3,61
\$9,550.01	\$9,600	\$5,194	\$8,512	\$3,63
\$9,600.01	\$9,650	\$5,225	\$8,562	\$3,65
\$9,650.01	\$9,700	\$5,256	\$8,612	\$3,67
\$9,700.01	\$9,750	\$5,287	\$8,662	\$3,70
\$9,750.01	\$9,800	\$5,318	\$8,712	\$3,72
\$9,800.01	\$9,850	\$5,350	\$8,762	\$3,74

FROM	TO	NET INCOME	SOLA INCOME	70% OF <u>NET</u>
\$9,850.01	\$9,900	\$5,381	\$8,812	\$3,767
\$9,900.01	\$9,950	\$5,412	\$8,862	\$3,788
\$9,950.01	\$10,000	\$5,443	\$8,912	\$3,810
\$10,000.01	\$10,050	\$5,474	\$8,962	\$3,832
\$10,050.01	\$10,100	\$5,505	\$9,012	\$3,854
\$10,100.01	\$10,150	\$5,536	\$9,062	\$3,875
\$10,150.01	\$10,200	\$5,568	\$9,112	\$3,898
\$10,200.01	\$10,250	\$5,599	\$9,162	\$3,919
\$10,250.01	\$10,300	\$5,630	\$9,212	\$3,941
\$10,300.01	\$10,350	\$5,661	\$9,262	\$3,963
\$10,350.01	\$10,400	\$5,692	\$9,312	\$3,984
\$10,400.01	\$10,450	\$5,723	\$9,362	\$4,006
\$10,450.01	\$10,500	\$5,754	\$9,412	\$4,028
\$10,500.01	\$10,550	\$5,786	\$9,462	\$4,050
\$10,550.01	\$10,600	\$5,817	\$9,512	\$4,072
\$10,600.01	\$10,650	\$5,848	\$9,562	\$4,094
\$10,650.01	\$10,700	\$5,879	\$9,612	\$4,115
\$10,700.01	\$10,750	\$5,910	\$9,662	\$4,137
\$10,750.01	\$10,800	\$5,941	\$9,712	\$4,159
\$10,800.01	\$10,850	\$5,973	\$9,762	\$4,181
\$10,850.01	\$10,830	\$6,004	\$9,812	\$4,203
\$10,900.01	\$10,950	\$6,035	\$9,862	\$4,225
\$10,950.01	\$11,000	\$6,066	\$9,912	\$4,246
\$11,000.01	\$11,050	\$6,097	\$9,962	\$4,268
\$11,050.01	\$11,100	\$6,128	\$10,012	\$4,290
\$11,100.01	\$11,150	\$6,159	\$10,062	\$4,311
\$11,150.01	\$11,200	\$6,191	\$10,112	\$4,334
\$11,200.01	\$11,250	\$6,222	\$10,162	\$4,355
\$11,250.01	\$11,300	\$6,253	\$10,212	\$4,377
\$11,300.01	\$11,350	\$6,284	\$10,262	\$4,399
\$11,350.01	\$11,400	\$6,315	\$10,312	\$4,421
\$11,400.01	\$11,450	\$6,346	\$10,362	\$4,442
\$11,450.01	\$11,500	\$6,377	\$10,412	\$4,464
\$11,500.01	\$11,550	\$6,409	\$10,462	\$4,486
\$11,550.01	\$11,600	\$6,440	\$10,512	\$4,508
\$11,600.01	\$11,650	\$6,471	\$10,562	\$4,530
\$11,650.01	\$11,700	\$6,502	\$10,612	\$4,551
\$11,700.01	\$11,750	\$6,533	\$10,662	\$4,573
\$11,750.01	\$11,800	\$6,564	\$10,712	\$4,595
\$11,800.01	\$11,850	\$6,596	\$10,762	\$4,617
\$11,850.01		\$6,627	\$10,702	\$4,639
	\$11,900 \$11,950	\$6,658	\$10,862	\$4,661
\$11,900.01 \$11,950.01				\$4,682
	\$12,000	\$6,689	\$10,912	\$4,704
\$12,000.01 \$12,050.01	\$12,050	\$6,720 \$6,751	\$10,962 \$11,012	\$4,704
	\$12,100		\$11,012	
\$12,100.01	\$12,150	\$6,782	\$11,062	\$4,747
\$12,150.01	\$12,200	\$6,814		\$4,770
\$12,200.01	\$12,250	\$6,845	\$11,162	\$4,792
\$12,250.01	\$12,300	\$6,876	\$11,212	\$4,813 \$4,835
\$12,300.01	\$12,350	\$6,907	\$11,262	
\$12,350.01	\$12,400	\$6,938	\$11,312	\$4,857
\$12,400.01	\$12,450	\$6,969	\$11,362	\$4,878
\$12,450.01	\$12,500	\$7,000	\$11,412	\$4,900
\$12,500.01	\$12,550	\$7,032	\$11,462	\$4,92
\$12,550.01	\$12,600	\$7,063	\$11,512	\$4,94
\$12,600.01	\$12,650	\$7,094	\$11,562	\$4,96
\$12,650.01	\$12,700	\$7,125	\$11,612	\$4,98
\$12,700.01	\$12,750	\$7,156	\$11,662	\$5,00
\$12,750.01	\$12,800	\$7,187	\$11,712	\$5,031
\$12,800.01	\$12,850	\$7,219	\$11,762	\$5,053
\$12,850.01	\$12,900	\$7,250	\$11,812	\$5,075
\$12,900.01	\$12,950	\$7,281	\$11,862	\$5,097
\$12,950.01	\$13,000	\$7,312	\$11,912	\$5,118

STATE OF HAWAI'I FAMILY COURT OF THE	THE CHILD SUPPORT		CASE NUMBER:	
CIRCUIT GUIDELINES WO		ES WORKSHEET	FC No	o
		This worksheet, and any attac		by:
	DI=:-4:66	Att'y for:	Plaintiff	Defendant
vs.	Plaintiff	Name:		
		Address:City,St,Zip:		
_ =====================================	Defendant	Phone No:		
PARENTS' INCOMES		FATHER (A)	MOTHER (B)	TOTAL (C)
Monthly Gross Income from all source	es			101112 (0)
2. Monthly Net Income (from Table of In			+ =	
3. Percentage of Total Net Income on Lin	ne 2 from each parent			nd to nearest %
CHILD SUPPORT NEED		[Line 2(A) + 2(C)] x 100	[Line 2(B) $\div$ 2(C)] x 10	The state of the s
The state of the s	(# of children)	• • • • • • • • • • • • • • • • • • • •		TOTAL (C)
5. Plus Monthly Child Care Expense (to				
6. Plus Monthly Health Insurance Expens	se (for the child(ren) a	and paid by parents). If no in	nsurance. +	
use State Cash Medical support amoun	it (10% of Net Incom	ne on Line 2)		
7. PRIMARY CHILD SUPPORT NEED	(add Lines 4, 5 & 6)	***************************************		=
STANDARD OF LIVING ADJUSTM			MOTHER (B)	TOTAL (C)
8. Parent's SOLA income (from Table of	Incomes)			191122 (6)
9. Less PRIMARY CHILD SUPPORT N				
10. Parents' Remaining SOLA income (Li				
11. SOLA Percentage (10% per child, up	to 30% maximum)			%
12. SOLA Amount (Line 10 x Line 11)	• • • • • • • • • • • • • • • • • • • •		=	
13. CHILD SUPPORT CALCULATION	(Line 7 + Line 12)		=	
CHILD SUPPORT OBLIGATIONS / CR	REDITS	FATHER (A)	MOTHER (B)	70% of Net
14. Total Support Obligation for each pare	nt (Line 13 x % in Li	ine 3)	1,70	<u>Income:</u>
Minimum: \$70 per child. Maximum			ld not	Father
exceed that parent's Net Income on L		ne exceeds \$70 per child.		
15. Credit for Child Care Expense (for pare				Mother:
16. Credit for Health Ins./Cash Medical am				
17. REMAINING CHILD SUPPORT OBL	LIGATION AFTER C	REDITS = =	Round	i to nearest dollar
SUMMARY OF CHILD SUPPORT PAY	MENTS	consend to the second	ORGAN ACCIDENT	- 41 CI - 12
	child support of	to other parent	, <u>«                                   </u>	er child per mo.
MotherFather pays health ins	./cash medical.	Mother Father pays chi	ild care expense.	
Extensive Time-sharing Worksheet	attached.		For Court Us	e Only
Exceptional Circumstances Form at	tached.	960,000		
CERTIFICATION: I hereby declare, unworksheet, and any attached worksheets, a	and to the best of my k			
information provided is true, correct and c	ompiete.			
Father		Date		

Date

Mother

### STATE OF HAWAI'I FAMILY COURT OF THE

### EXTENSIVE TIME-SHARING WORKSHEET to be attached to

CAS	E NUMBER:	
FC	_No	

	CIRCUIT	CHILD ST	UPPORT GUIDELINES WORKSHEET (C	SGW)	۵ No		
	This form requires information	from your c	ompleted CSGW, and you must mark it as an a	ttachment at the	bottom of the C	CSGW.	
		EQ	UAL TIME-SHARING CALCULATION				
LINE				FATHER (A)	MOTHER (B)	(C)	
18	CSGW LINE 17 MONTHLY SU	JPPORT AM	IOUNT for each parent				
19	YEARLY SUPPORT OBLIGAT [Line 18(A) x 6 months] and [Line 18(A)   18(A)	TION UNDER ne 18(B) x 6	R EQUAL TIME-SHARING months]				
20	Difference between lines 19(A) a	and 19(B) [I	arger amount - lesser amount]			Water Barrier	
21	EQUAL TIME-SHARING CHII Enter result in column for parent	D SUPPOR with larger s	T [Line 20(C) ÷ 12] upport obligation on Lines 18 & 19.	The second secon		Round to nearest dollar.	
		FVTE	ENSIVE TIME-SHARING CALCULATION				
	IE DOTU DADENTE HAVE						
-	IF BOTH PARENTS HAVE	MORE THA	N 143 OVERNIGHT VISITS PER YEAR C				
22	NUMBER OF OVERNIGHT VI	SITS for onl	y the parent with fewer overnights.	FATHER (A)	MOTHER (B)	(C)	
23			ne parent with fewer overnight visits.				
24	EQUAL TIME-SHARING SUPP						
25	DIFFERENCE BETWEEN REG If the child support obligations in subtract Line 24 from Line 23. If the child support obligations in add Lines 23 and 24. [Line 23]						
26	ADJUSTMENT RATE (for each night over 143 nights) [Line 25 ÷ 40]						
27	NUMBER OF OVERNIGHTS E			x			
28	CREDIT FOR NIGHTS EXCEED	DING REGU	LAR SUPPORT [Line 26 x Line 27]		Round to	=	
29	EXTENSIVE TIME-SHARING ( overnight visits. [Line 23 - Line	CHILD SUPI 28]	PORT for the parent with fewer		nearest dollar		
			SPLIT CUSTODY CALCULATION				
20	Number of children with Fa		Number of children with Mother:	FATHER (A)	MOTHER (B)	(C)	
	CSGW LINE 17 MONTHLY SU			San Automotive Company	į.	是為基礎	
_	TOTAL NUMBER OF CHILDRE						
_	EACH PARENT'S SUPPORT PE						
33	NUMBER OF CHILDREN EACH SUPPORT FOR (the number of cl						
-	SUPPORT OBLIGATION OF EA						
35	REMAINING SUPPORT OBLIGATION AFTER OFFSET  Subtract the smaller amount in Line 34 from the larger amount; enter the result in the column of the parent with the larger amount on Line 34.  Round to nearest dollar.						
SIII	MMARY OF CHILD SUPPO	DT DAVE	ENTO	41			
	Mother Father pays month	nly child supp insurance/ca	port of to the other parent,	Father page	per child pe		
-				pays c	outo expens		

### STATE OF HAWAI'I FAMILY COURT OF THE

# **EXCEPTIONAL CIRCUMSTANCES FORM**

CIRCUIT	CHILD SUPPORT GUIDELINE		FC No
This form requires informatio	n from your completed CSGW, and y	ou must mark it as an attachme	nt at the bottom of the CSGW.
Payor Parent:	No. of children in this	case: CS amount i	from Line 14:
The court should deviate fro Support Guidelines Worksheet	m the Total Monthly Child Sup (CSGW) because of the follow	port Obligation as calculating exceptional circumstan	ted on Line 14 of the Child ce(s):
EXCEPTION REQUESTI	ED BECAUSE CALCULATED	CHILD SUPPORT EXCE	EDS 70% OF NET INCOME
Payor's total monthly child sup support amount of \$70 per child	pport obligation as calculated on I and is greater than 70% of Payor's	Line 14 of the CSGW (s net income from the Table	exceeds the minimum of Incomes ().
I request a finding that an exce of the CSGW be limited to either numbers the total support for the child care expenses listed on Line directly by Payor, the remaining	children in this case would be 15 () and health insura	0 per child, whichever is gre e per month. ance costs listed on Line 16 (	ater. Using the higher of the two After deductions for monthly ), which are paid
<ul> <li>A) Payor's total monthly child su number of children to be supported</li> </ul>	ed on Line 4 of the CSGW (),	Line 14 of the CSGW (	), divided by the ld.
B) Payor supports additional is divided by the total number of	r child greater than \$70 per child legal child(ren). If all of Payor's children Payor is required to supp	Net Income on Line 2 of the	CSGW (
Is this amour If the answers to both questions a	at per child less than the amount p bove is 'Yes,' you may request tha	per child calculated on Line ( at the Court make the follow	A)? Yes No No
circumstance exists and that the si above,, or the State children in this case would be	upport per child in this case be lir minimum per child of \$70. Usin per month. hild care expense listed on Line 1	nited to the greater of the am g the higher of the two numb  5 ( ) and health ins	pers the total support for the
per month.			
EXCEPTION REQUESTE	D DUE TO OTHER CIRCUMS	STANCES	
	21		
			Control of the
SUMMARY OF CHILD SUPPO		•	
	onthly child support ofalth insurance/cash medical.	to other parent,  Mother F	per child per mo. ather pays child care expense.

CHECKLIST OF ESSENTIAL INFORMATION
(See the Child Support Guidelines for Explanations and Definitions)

INCOME:		
What is Father's gross monthly income from all sources?	\$	. =
What is Mother's gross monthly income from all sources?	\$	
How many children are covered by this child support calculation?	#	
CHILD CARE EXPENSE:		
How much is the monthly child care expense?	\$	
How much of this is paid by Father?	\$	
How much of this is paid by Mother?	\$	
HEALTH INSURANCE:		
Who pays the monthly health insurance premium? (Circle one)	Father	Mother
How much is the monthly premium for the plan that includes the children?	\$	
How much would the monthly premium be for that parent alone?	\$	
If NO Health Insurance:	-dår-klanksvelaten se semesersersersersen, opp-papago-vog-popolo-dår-ska e	
Who was ordered to pay "cash medical"?	Father	Mother
(Circle one)  How much was ordered for "cash medical"?		Mother
	\$	1
Who ordered the payment for "cash medical"? (Circle one)	Court/judge	CSEA/OCSH/ child support agency
<b>OVERNIGHTS WITH THE CHILDREN:</b> (if both parents have more than 143 overnights):		
How many overnights per year does Father have?	#	
How many overnights per year does Mother have?	#	